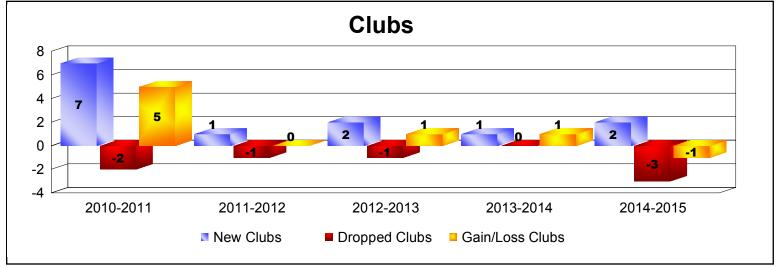
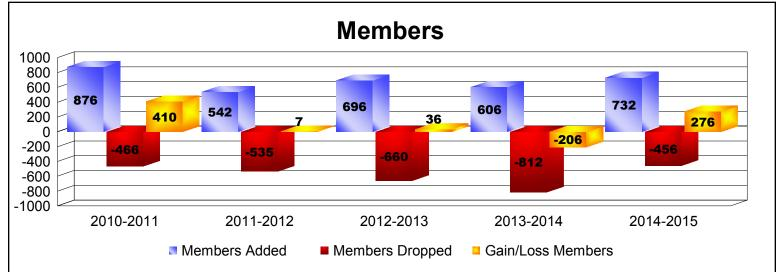
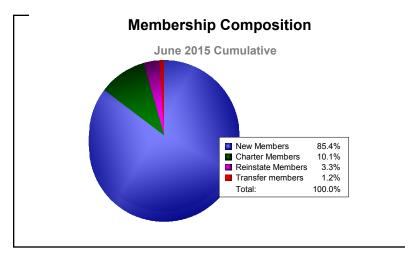
District 300 C3

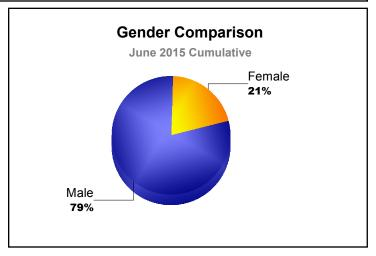
As of June 2015 Cumulative

Year	New Clubs	Dropped Clubs	Gain/ Loss Clubs	New Members	Charter Members	Reinstate Members	Transfer Members	Total Member Added	Total Members Dropped	Gain/ Loss Members
2010-2011	7	-2	5	562	275	24	15	876	-466	410
2011-2012	1	-1	0	475	30	29	8	542	-535	7
2012-2013	2	-1	1	604	59	22	11	696	-660	36
2013-2014	1	0	1	537	40	20	9	606	-812	-206
2014-2015	2	-3	-1	625	74	24	9	732	-456	276
Average	3	-1	1	561	96	24	10	690	-586	105









MBR0065 Page 1 of 1 7/23/2015 9:09:25AM